NATIONAL GEOGRAPHIC LEARNING TEACHER TRAINING SERIES 'TIPS for Sunday Morning'

Episode 2, March 2021

Assessing Progress: Check for Understanding During Lessons

Hosted by:

DaVida Alston- Smith

Education Engagement Consultant National Geographic Learning





TEACHER TRAINING SERIES

'TIPS for Sunday Morning'

PROFESSIONAL LEARNING COMMUNITY

Share current trends in education

Share Activities and lessons for today's blended classrooms


Tips from Teachers and Leaders in the field



DaVida Alston brings to National Geographic Learning over 25 years of experience as a transformational educator, leading both Districts and Schools both in the United States and Internationally. DaVida's career as an educator spans across all levels inclusive of Classroom Teacher, Teacher Leaderships positions, District Level Leadership Positions in Special Education, High School Vice Principal, and K -12 Vice Principal in the UAE. Earning a Master's Degree in Education and Specialist in Education Leadership, DaVida's vast experiences include curriculum development, building capacity among Teachers through research based professional development, and producing positive outcomes for students. DaVida's areas of expertise include targeted reading intervention, curriculum alignment and common core state standards, specialized instruction for diverse learners, and school improvement planning.

Episode 2 Assessing Progress: Check for Understanding During Lessons





Frequent Misconceptions

Waiting to reply on unit tests and summative tests to assess progress and student understanding

Checking for understanding after grading assignments

Only checking for understanding at the end of the lesson after students have moved on to a new lesson



Why is it important to check for understanding during a lesson?

Address misunderstandings

Students understand where they currently are in the learning process and where they are going

Address weakness and the need for additional support during the lesson

Informs instruction: teachers make adjustments during the lesson and for future lessons.

TIPS: Classroom Examples and Strategies

INFORMAL/FORMAL

WRITTEN VERBAL

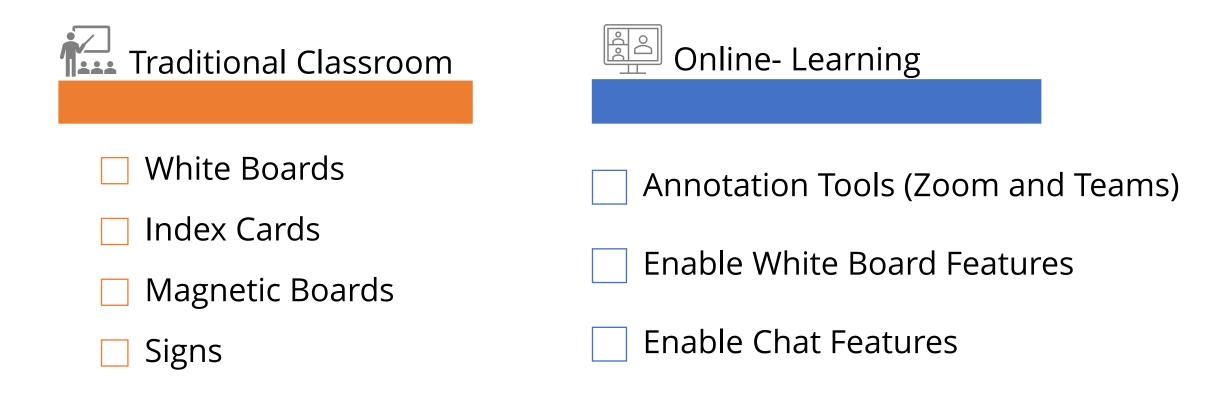
ORAL

NONVERBAL



Response Cards

Using response devices, the teacher can easily note the responses of individual students while teaching the whole group.



 $\frac{1}{2}$

Strategic Questioning

Teachers develop a set of questions which support lesson objective(s).

Focused questions with a specific/targeted goal that can be answered within a minute or two.

Questions may be differentiated to meet the needs of individual students.



Digital Tools Content Knowledge Tools **Process Tools** Kahoot! νιμοτο plickers Flipgrid Quizlet Pear Deck Q. Quizizz Jamboard

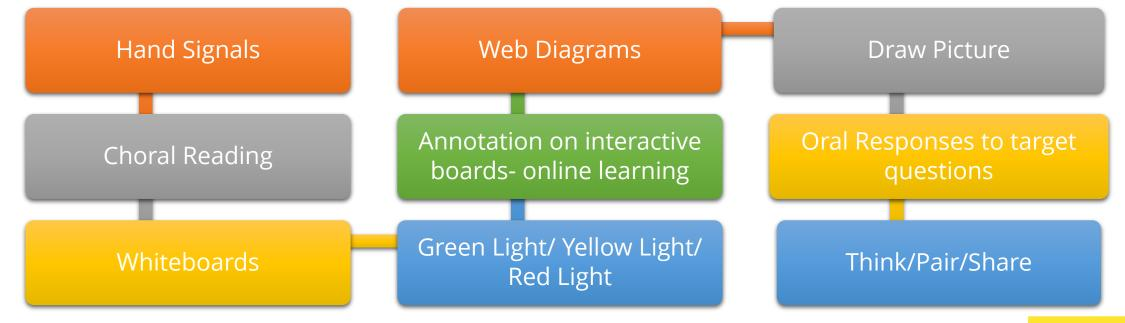
3-2-1 Strategy

3–2–1 Exit Ticket	
3	Things I learned today:
2	Words / phrases I learned more about:
1	Question I still have:

	321 Exit Ticket	
3 Facts I Discovered	•	
	•	_
2 Facts I Found Interesting	•	
	•	_
1 Question I Still Have	•	

Strategies for KG – Grade 2





Classroom examples- early learners





Upper Elementary – High School



Interactive Notebooks/Journals

Anticipation Guides

Socratic Seminar

 Break out sessions for online learning



webinars

PROFESSIONAL Webinars

Tuesday 2nd March: 5:00 – 6:00 pm (Gulf standard time) 4Cs Framework, Preparing Students for Today's Classroom and a Global Society

Tuesday 9th March: 5:00 – 6:00 pm (Gulf standard time) Building Independent Learners: Gradual Release of Responsibility (GRR) Framework

Tuesday 16th March: 5:00 – 6:00 pm (Guif standard time) Balanced Literacy and English Language Learners

Tuesday 23rd March: 5:00 – 6:00 pm (Gulf standard time) Inclusive Practices for Blended Classroom Models



Sign up today!

Questions & comments: Davida Alston- Smith Engagement Consultant, GCC Mobile +971 58 283 7122 Email; davida.alston-smith@cengage.com